

Advanced Health

CAHPS® 5.0 Child Medicaid with Chronic Condition Summary Report

June 2018



3975 Research Park Drive Ann Arbor, MI 48108

Advanced Health

CAHPS® 5.0 Child Medicaid with Chronic Condition Summary Report

June 2018

Introduction. Results from fielding the CAHPS® 5.0 Survey for Advanced Health (AH) provide a comprehensive tool for assessing consumers' experiences with the Coordinated Care Organization (CCO). This report is designed to allow the CCO to look at summaries of members' experiences, using two types of presentation. First, this executive summary presents a brief description of the survey methodology, a graphic presentation of key results for rating questions and composites, and a sample disposition. Second, member responses are presented by question, including information about the response options used for scoring achievements. Appendices at the end of the report include a copy of the questionnaire and member responses to custom questions.

Assessing consumers' experience in this report is accomplished with the use of achievement scores and composite scores. Member responses to survey questions are summarized as achievement scores. Responses indicating a positive experience are labeled as achievements, and an achievement score is computed equal to the proportion of responses qualifying as achievements. The lower the achievement score, the greater the need for the CCO to improve. Composite scores are built from achievements for groups of survey items that make up broad domains of members' experience: Getting Needed Care, Getting Care Quickly, How Well Doctors Communicate, Customer Service, Shared Decision Making, Access to Specialized Services, Family-Centered Care: Personal Doctor Who Knows Child, and Coordination of Care.

Results. This report summarizes the findings of the child Medicaid with chronic conditions 5.0 CAHPS survey conducted for AH. The survey instrument was comprised of the standard child Medicaid questions, with the addition of the Children with Chronic Conditions (CCC) measurement set and custom questions. Attempts were made to survey 450 member households from a population likely to have a child with a chronic condition. Member households were contacted by mail and telephone during the period January 9, 2018 through April 9, 2018, using a mixed-mode procedure. The survey procedure and standard questionnaire were developed jointly by the Agency for Healthcare Research and Quality and the National Committee for Quality Assurance (NCQA).

The survey drew as potential respondents the parents or caretakers of children under the age of 18 who were continuously enrolled in AH for at least 6 months as of November 30, 2017, with no more than one enrollment gap of 45 days or less. From this sample frame, a random sample of 450 was drawn of children likely to have a chronic condition, based on claims or care encounters that met specific diagnostic or service criteria. The survey was offered in English and Spanish.

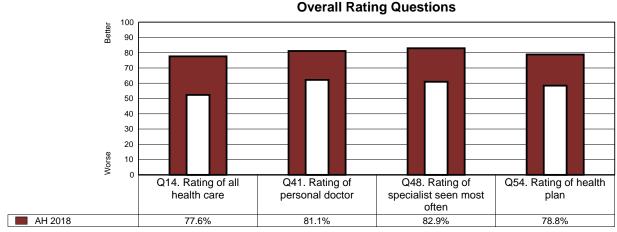
Questionnaires were considered complete if respondents did not answer "No" to Q1 and provided valid responses to at least three out of five key questions throughout the questionnaire, as per NCQA's completeness requirements. The questions required for completeness are Q3, Q30, Q45, Q49, and Q54. Complete interviews were obtained from 141 AH members, and the response rate was 31.3%.

Copyright Notice: DataStat has created the format and organization of this report and retains that as its sole property, holds the copyright on that portion of the report and conveys no interest in that portion of the report. Users of this report expressly agree not to copy or otherwise disseminate the format or organization which are DataStat's sole property without DataStat's written permission.

CAHPS® is a registered trademark of the Agency for Healthcare Research and Quality (AHRQ).

SUMMARY OF OVERALL RATING QUESTIONS

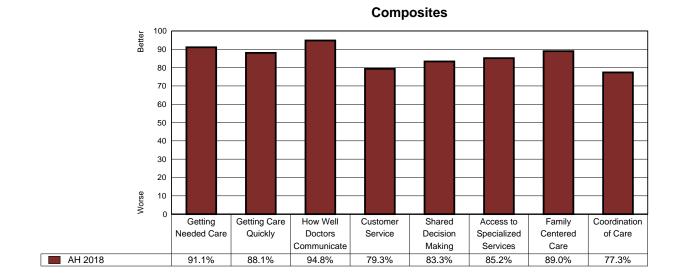
Four rating questions assess overall consumer satisfaction with health care, personal doctor, specialist seen most often, and health plan. Response options for overall rating questions range from 0 (worst) to 10 (best). In the table below, ratings of "8," "9," or "10" are considered achievements, and the achievement score is presented as the proportion of members whose response was an achievement. Alternate achievement scores are presented as hollow bars, showing only the response options "9" and "10" as achievements.



Note: Hollow portion of bar represents proportions giving a response of 9 or 10.

SUMMARY OF COMPOSITES

A composite score is calculated for each of eight domains of member experience: Getting Needed Care, Getting Care Quickly, How Well Doctors Communicate, Customer Service, Shared Decision Making, Access to Specialized Services, Family-Centered Care: Personal Doctor Who Knows Child, and Coordination of Care. The composite scores provide a summary assessment of how the CCO performed across the domain. In the table below, proportions of positive responses are reported as achievement scores. A response of "Yes" is considered an achievement for the Shared Decision Making, Family-Centered Care: Personal Doctor Who Knows Child, and Coordination of Care composites. For all other composites, responses of "Usually" or "Always" are considered achievements.



Sample Disposition

	AH 2018
First mailing - sent	450
*First mailing - usable survey returned	64
Second mailing - sent	384
*Second mailing - usable survey returned	33
*Phone - usable surveys	44
Total - usable surveys	141
†Ineligible: According to population criteria‡	0
†Ineligible: Language barrier	0
†Ineligible: Deceased	0
Bad address and bad phone number	11
Refusal	17
Incomplete survey - mail or phone	3
Nonresponse - Unavailable by mail AND phone	278
Adjusted Response Rate	31.3%

*Included in response rate numerator

†Excluded from adjusted response rate denominator

‡Population criteria: The designated respondent must be enrolled in the health plan and meet the age requirements of the survey methodology.

Note: Adjusted Response Rate = Total Usable Surveys / Total Eligible Cases

Q1. Our records show that your child is now in the Oregon Health Plan. Is that right?

	AH 2018	
	Ν	%
Yes	140	100.0%
No	0	0.0%
Total	140	100.0%
Not Answered	1	

Your Child's Health Care in the Last 6 Months

Q3. In the last 6 months, did your child have an illness, injury, or condition that needed care right away in a clinic, emergency room, or doctor's office?

		AH 2018	
	N	%	
Yes	5	9 42.1%	
No	8	1 57.9%	
Total	14	0 100.0%	
Not Answered		1	

Q4. In the last 6 months, when your child needed care right away, how often did your child get care as soon as he or she needed?

	AH 2018	
	N	%
Never	0	0.0%
Sometimes	4	7.1%
● Usually	7	12.5%
Always	45	80.4%
Total	56	100.0%
Not Answered	3	
Reporting Category	Getting Care Quickly	
Achievement Score	92.9%	

Q5. In the last 6 months, did you make any appointments for a check-up or routine care for your child at a doctor's office or clinic?

	A	AH 2018	
	N	%	
Yes	114	80.9%	
No	27	19.1%	
Total	141	100.0%	
Not Answered	0		

Your Child's Health Care in the Last 6 Months (continued)

Q6. In the last 6 months, when you made an appointment for a check-up or routine care for your child at a doctor's office or clinic, how often did you get an appointment as soon as your child needed?

	AH	AH 2018	
	N	%	
Never	3	2.8%	
Sometimes	10	9.2%	
O Usually	30	27.5%	
Always	66	60.6%	
Total	109	100.0%	
Not Answered	5		
Reporting Category	Getting C	are Quickly	
Achievement Score	88	88.1%	

Q7. In the last 6 months, not counting the times your child went to an emergency room, how many times did he or she go to a doctor's office or clinic to get health care?

	AH 2	018
	N	%
None	29	20.6%
1 time	24	17.0%
2	32	22.7%
3	24	17.0%
4	9	6.4%
5 to 9	19	13.5%
10 or more times	4	2.8%
Total	141	100.0%
Not Answered	0	

Q8. In the last 6 months, did you and your child's doctor or other health provider talk about specific things you could do to prevent illness in your child?

	AH 2018	
	N	%
• Yes	75	68.2%
● No	35	31.8%
Total	110	100.0%
Not Answered	2	
Reporting Category	Single Items	
Achievement Score	68.2%	

Your Child's Health Care in the Last 6 Months (continued)

Q9. In the last 6 months, how often did you have your questions answered by your child's doctor or other health providers?

	AH 20	018	
	N	%	
Never	2	1.8%	
Sometimes	7	6.4%	
O Usually	30	27.3%	
Always	71	64.5%	
Total	110	100.0%	
Not Answered	2		
Reporting Category	Single	Items	
Achievement Score	91.8	91.8%	

Q10. In the last 6 months, did you and your child's doctor or other health provider talk about starting or stopping a prescription medicine for your child?

	A	H 2018
	N	%
Yes	48	43.6%
No	62	56.4%
Total	110	100.0%
Not Answered	2	

Q11. Did you and a doctor or other health provider talk about the reasons you might want your child to take a medicine?

		AH 2018	
	N	%	
● Yes	4	6 100.0%	
● No		0 0.0%	
Total	4	6 100.0%	
Not Answered		2	
Reporting Category	Shared	Shared Decision Making	
Achievement Score		100.0%	

O Response scored as: Achievement Room for improvement

Your Child's Health Care in the Last 6 Months (continued)

Q12. Did you and a doctor or other health provider talk about the reasons you might not want your child to take a medicine?

		AH 2018		
		Ν	%	
• Yes		37	80.4%	
● No		9	19.6%	
Total		46	100.0%	
Not Answered		2		
Reporting Category	Sh	Shared Decision Making		
Achievement Score		80.4%		

Q13. When you talked about your child starting or stopping a prescription medicine, did a doctor or other health provider ask you what you thought was best for your child?

	AH 2018	
	Ν	%
Yes	32	69.6%
● No	14	30.4%
Total	46	100.0%
Not Answered	2	
Reporting Category	Shared Decision Making	
Achievement Score	69.6%	

Q14. Using any number from 0 to 10, where 0 is the worst health care possible and 10 is the best health care possible, what number would you use to rate all your child's health care in the last 6 months?

AH 20	018	
N	%	
0	0.0%	
0	0.0%	
1	0.9%	
0	0.0%	
1	0.9%	
5	4.7%	
3	2.8%	
14	13.1%	
27	25.2%	
21	19.6%	
35	32.7%	
107	100.0%	
5		
Ratin	Ratings	
77.6	%	
	0 0 1 0 1 5 3 14 27 21 21 35 107 5	

Your Child's Health Care in the Last 6 Months (continued)

Q15. In the last 6 months, how often was it easy to get the care, tests, or treatment your child needed?

	Г	AH 2018	
		Ν	%
Never		2	1.9%
Sometimes		6	5.6%
● Usually		43	40.2%
Always		56	52.3%
Total		107	100.0%
Not Answered		5	
Reporting Category		Getting Needed Care	
Achievement Score		92.5%	

Q16. Is your child now enrolled in any kind of school or daycare?

	AH 2018	
	Ν	%
Yes	121	86.4%
No	19	13.6%
Total	140	100.0%
Not Answered	1	

Q17. In the last 6 months, did you need your child's doctor or other health provider to contact a school or daycare center about your child's health or health care?

	AF	AH 2018	
	N	%	
Yes	17	14.8%	
No	98	85.2%	
Total	115	100.0%	
Not Answered	6		

Q18. In the last 6 months, did you get the help you needed from your child's doctor or other health provider in contacting your child's school or daycare?

	AH 20	AH 2018	
	N	%	
Yes	16	94.1%	
● No	1	5.9%	
Total	17	100.0%	
Not Answered	0		
Reporting Category	Coordination of Care		
Achievement Score	94.1%		

Specialized Services

Q19. Special medical equipment or devices include a walker, wheelchair, nebulizer, feeding tubes, or oxygen equipment. In the last 6 months, did you get or try to get any special medical equipment or devices for your child?

	AH	AH 2018	
	Ν	%	
Yes	11	7.9%	
No	129	92.1%	
Total	140	100.0%	
Not Answered	1		

Q20. In the last 6 months, how often was it easy to get special medical equipment or devices for your child?

	AH 2018	
	N	%
• Never	2	22.2%
Sometimes	0	0.0%
● Usually	2	22.2%
● Always	5	55.6%
Total	9	100.0%
Not Answered	2	
Reporting Category	Access to Specialized Services	
Achievement Score	77.8%	

Q21. Did anyone from your child's health plan, doctor's office, or clinic help you get special medical equipment or devices for your child?

	AH 2018	
	Ν	%
• Yes	9	90.0%
● No	1	10.0%
Total	10	100.0%
Not Answered	1	
Reporting Category	Single Items	
Achievement Score	90.0%	

Q22. In the last 6 months, did you get or try to get special therapy such as physical, occupational, or speech therapy for your child?

	A	AH 2018	
	N	%	
Yes	25	18.1%	
No	113	81.9%	
Total	138	100.0%	
Not Answered	3		

Specialized Services (continued)

Q23. In the last 6 months, how often was it easy to get this therapy for your child?

	AH 2018	
	Ν	%
• Never	3	13.0%
Sometimes	3	13.0%
● Usually	6	26.1%
Always	11	47.8%
Total	23	100.0%
Not Answered	2	
Reporting Category	Access to Specialized Services	
Achievement Score	73.9%	

Q24. Did anyone from your child's health plan, doctor's office, or clinic help you get this therapy for your child?

	AH 2018	
	Ν	%
• Yes	16	69.6%
● No	7	30.4%
Total	23	100.0%
Not Answered	2	
Reporting Category	Single Items	
Achievement Score	69.6%	

Q25. In the last 6 months, did you get or try to get treatment or counseling for your child for an emotional, developmental, or behavioral problem?

	Г	AH 2018	
		N	%
Yes		49	35.3%
No		90	64.7%
Total		139	100.0%
Not Answered		2	

Specialized Services (continued)

Q26. In the last 6 months, how often was it easy to get this treatment or counseling for your child?

	Г	AH 2018	
		N	%
• Never		1	2.1%
Sometimes		5	10.4%
● Usually		16	33.3%
Always		26	54.2%
Total		48	100.0%
Not Answered		1	
Reporting Category	A	Access to Specialized Services	
Achievement Score		87.5	5%

Q27. Did anyone from your child's health plan, doctor's office, or clinic help you get this treatment or counseling for your child?

	AH 2	2018	
	N	%	
• Yes	37	77.1%	
● No	11	22.9%	
Total	48	100.0%	
Not Answered	1		
Reporting Category	Single Items		
Achievement Score	77.	77.1%	

Q28. In the last 6 months, did your child get care from more than one kind of health care provider or use more than one kind of health care service?

	AH	2018
	N	%
Yes	59	42.4%
No	80	57.6%
Total	139	100.0%
Not Answered	2	

Q29. In the last 6 months, did anyone from your child's health plan, doctor's office, or clinic help coordinate your child's care among these different providers or services?

	ſ	AH 2018	
		N	%
Yes		42	73.7%
● No		15	26.3%
Total		57	100.0%
Not Answered		2	
Reporting Category		Coordination of Care	
Achievement Score		73.7	%

Your Child's Personal Doctor

Q30. A personal doctor is the one your child would see if he or she needs a checkup, has a health problem or gets sick or hurt. Does your child have a personal doctor?

	AH	AH 2018	
	N	%	
Yes	134	96.4%	
No	5	3.6%	
Total	139	100.0%	
Not Answered	2		

Q31. In the last 6 months, how many times did your child visit his or her personal doctor for care?

		AH 2018	
	N		%
None		27	21.1%
1 time		31	24.2%
2		37	28.9%
3		13	10.2%
4		6	4.7%
5 to 9		12	9.4%
10 or more times		2	1.6%
Total		128	100.0%
Not Answered		6	

Q32. In the last 6 months, how often did your child's personal doctor explain things about your child's health in a way that was easy to understand?

	AH 2018	
	Ν	%
Never	2	2.0%
Sometimes	4	4.0%
● Usually	15	14.9%
● Always	80	79.2%
Total	101	100.0%
Not Answered	0	
Reporting Category	Communication	
Achievement Score	94.1%	

Your Child's Personal Doctor (continued)

Q33. In the last 6 months, how often did your child's personal doctor listen carefully to you?

	Ī	AH 2018	
		N	%
• Never		1	1.0%
Sometimes		5	5.0%
● Usually		23	23.0%
Always		71	71.0%
Total		100	100.0%
Not Answered		1	
Reporting Category		Communication	
Achievement Score		94.0	%

Q34. In the last 6 months, how often did your child's personal doctor show respect for what you had to say?

	AH 20	018
	N	%
Never	1	1.0%
Sometimes	4	4.0%
Usually	15	14.9%
Always	81	80.2%
Total	101	100.0%
Not Answered	0	
Reporting Category	Communication	
Achievement Score	95.0%	

Q35. Is your child able to talk with doctors about his or her health care?

	AH	1 2018
	N	%
Yes	70	70.7%
No	29	29.3%
Total	99	100.0%
Not Answered	2	

Your Child's Personal Doctor (continued)

Q36. In the last 6 months, how often did your child's personal doctor explain things in a way that was easy for your child to understand?

	AH 20)18
	N	%
• Never	0	0.0%
● Sometimes	2	3.0%
● Usually	18	26.9%
Always	47	70.1%
Total	67	100.0%
Not Answered	3	
Reporting Category	Single Items	
Achievement Score	97.0%	

Q37. In the last 6 months, how often did your child's personal doctor spend enough time with your child?

	AH 2018	
	Ν	%
Never	1	1.0%
Sometimes	3	3.0%
O Usually	25	24.8%
● Always	72	71.3%
Total	101	100.0%
Not Answered	0	
Reporting Category	Communication	
Achievement Score	96.0%	

Q38. In the last 6 months, did your child's personal doctor talk with you about how your child is feeling, growing, or behaving?

	AH 2018	
	Ν	%
Yes	89	88.1%
● No	12	11.9%
Total	101	100.0%
Not Answered	0	
Reporting Category	Family Cen	tered Care
Achievement Score	88.1%	

Q39. In the last 6 months, did your child get care from a doctor or other health provider besides his or her personal doctor?

]	AH 2018	
		N	%
Yes		53	52.5%
No		48	47.5%
Total		101	100.0%
Not Answered		0	

Your Child's Personal Doctor (continued)

Q40. In the last 6 months, how often did your child's personal doctor seem informed and up-to-date about the care your child got from these doctors or other health providers?

	AH 2018	
	N	%
Never	3	5.8%
Sometimes	5	9.6%
• Usually	18	34.6%
Always	26	50.0%
Total	52	100.0%
Not Answered	1	
Reporting Category	Single Items	
Achievement Score	84.6%	

Q41. Using any number from 0 to 10, where 0 is the worst personal doctor possible and 10 is the best personal doctor possible, what number would you use to rate your child's personal doctor?

	AH 2018	
	Ν	%
Worst personal doctor possible	0	0.0%
• 1	0	0.0%
02	1	0.8%
• 3	0	0.0%
• 4	1	0.8%
• 5	5	3.9%
6	4	3.1%
• 7	13	10.2%
8	24	18.9%
9	25	19.7%
Best personal doctor possible	54	42.5%
Total	127	100.0%
Not Answered	7	
Reporting Category	Ratings	
Rating (8, 9 and 10)	81.1	%

Q42. Does your child have any medical, behavioral, or other health conditions that have lasted for more than 3 months?

		AH 2018	
	Ν	%	
Yes	6	3 49.2%	
No	6	5 50.8%	
Total	12	8 100.0%	
Not Answered		6	

Your Child's Personal Doctor (continued)

Q43. Does your child's personal doctor understand how these medical, behavioral, or other health conditions affect your child's day-to-day life?

	AH 2018	
	N	%
• Yes	58	93.5%
● No	4	6.5%
Total	62	100.0%
Not Answered	1	
Reporting Category	Family Centered Care	
Achievement Score	93.5%	

Q44. Does your child's personal doctor understand how your child's medical, behavioral, or other health conditions affect your family's day-to-day life?

	AH 2018	
	Ν	%
Ves	55	90.2%
● No	6	9.8%
Total	61	100.0%
Not Answered	2	
Reporting Category	Family Centered Care	
Achievement Score	90.2%	

Getting Health Care From Specialists

Q45. Specialists are doctors like surgeons, heart doctors, allergy doctors, skin doctors, and other doctors who specialize in one area of health care. In the last 6 months, did you make any appointments for your child to see a specialist?

	AH 2018	
	N	%
Yes	46	32.9%
No	94	67.1%
Total	140	100.0%
Not Answered	1	

O Response scored as: Achievement Room for improvement

Getting Health Care From Specialists (continued)

Q46. In the last 6 months, how often did you get an appointment for your child to see a specialist as soon as you needed?

	AH 2018	
	N	%
Never	3	6.7%
● Sometimes	7	15.6%
O Usually	10	22.2%
Always	25	55.6%
Total	45	100.0%
Not Answered	1	
Reporting Category	Getting Nee	ded Care
Achievement Score	77.8%	

Q47. How many specialists has your child seen in the last 6 months?

	AH 2018	
	Ν	%
None	1	2.3%
1 specialist	26	60.5%
2	9	20.9%
3	2	4.7%
4	4	9.3%
5 or more specialists	1	2.3%
Total	43	100.0%
Not Answered	3	

Q48. We want to know your rating of the specialist your child saw most often in the last 6 months. Using any number from 0 to 10, where 0 is the worst specialist possible and 10 is the best specialist possible, what number would you use to rate that specialist?

	AH	AH 2018	
	N	%	
Worst specialist possible	0	0.0%	
• 1	1	2.4%	
• 2	0	0.0%	
• 3	0	0.0%	
• 4	1	2.4%	
• 5	1	2.4%	
• 6	0	0.0%	
• 7	4	9.8%	
8	9	22.0%	
● 9	5	12.2%	
Best specialist possible	20	48.8%	
Total	41	100.0%	
Not Answered	1		
Reporting Category	Ra	ntings	
Rating (8, 9 and 10)	82	2.9%	

Your Child's Health Plan

Q49. In the last 6 months, did you get information or help from customer service at your child's health plan?

]	AH 2018	
		Ν	%
Yes		29	21.0%
No		109	79.0%
Total		138	100.0%
Not Answered		3	

Q50. In the last 6 months, how often did customer service at your child's health plan give you the information or help you needed?

	AH 2018	
	N	%
Never	1	3.4%
Sometimes	8	27.6%
O Usually	7	24.1%
● Always	13	44.8%
Total	29	100.0%
Not Answered	0	
Reporting Category	Customer Service	
Achievement Score	69.0%	

Q51. In the last 6 months, how often did customer service staff at your child's health plan treat you with courtesy and respect?

	AH 2018	
	N	%
Never	1	3.4%
• Sometimes	2	6.9%
⊖ Usually	8	27.6%
Always	18	62.1%
Total	29	100.0%
Not Answered	0	
Reporting Category	Customer Service	
Achievement Score	89.7%	

Q52. In the last 6 months, did your child's health plan give you any forms to fill out?

	AH	2018
	N	%
Yes	51	37.8%
No	84	62.2%
Total	135	100.0%
Not Answered	6	

Your Child's Health Plan (continued)

PQ53. In the last 6 months, how often were the forms from your child's health plan easy to fill out? [NOTE: Response of 'Always' padded with Q52 = 'No', based on NCQA scoring guidelines.]

	AH 2	AH 2018	
	N	%	
Never	1	0.8%	
Sometimes	13	9.8%	
● Usually	22	16.5%	
Always	97	72.9%	
Total	133	100.0%	
Not Answered	2		
Reporting Category	Single	Single Items	
Achievement Score	89.5	89.5%	

Q54. Using any number from 0 to 10, where 0 is the worst health plan possible and 10 is the best health plan possible, what number would you use to rate your child's health plan?

	- A	AH 2018	
	N	%	
Worst health plan possible	(0.0%	
1	(0.0%	
2	(0.0%	
3	2	2 1.5%	
4	3	3 2.2%	
5	6	3 4.4%	
6	7	5.1%	
7	11	1 8.0%	
8	28	3 20.4%	
9	27	7 19.7%	
Best health plan possible	53	3 38.7%	
Total	137	7 100.0%	
Not Answered	4	1	
Reporting Category		Ratings	
Rating (8, 9 and 10)		78.8%	

Prescription Medicines

Q55. In the last 6 months, did you get or refill any prescription medicines for your child?

	[AH 2018	
		Ν	%
Yes		78	56.5%
No		60	43.5%
Total		138	100.0%
Not Answered		3	

Prescription Medicines (continued)

Q56. In the last 6 months, how often was it easy to get prescription medicines for your child through his or her health plan?

	AH 20	AH 2018	
	Ν	%	
Never	2	2.6%	
Sometimes	11	14.5%	
O Usually	17	22.4%	
Always	46	60.5%	
Total	76	100.0%	
Not Answered	2		
Reporting Category	Single Items		
Achievement Score	82.9%		

Q57. Did anyone from your child's health plan, doctor's office, or clinic help you get your child's prescription medicines?

	AH 2018	
	Ν	%
● Yes	53	68.8%
● No	24	31.2%
Total	77	100.0%
Not Answered	1	
Reporting Category	Single Items	
Achievement Score	68.8%	

About Your Child and You

Q58. In general, how would you rate your child's overall health?

	A	AH 2018	
	N	%	
Excellent	42	30.7%	
Very good	56	40.9%	
Good	29	21.2%	
Fair	g	6.6%	
Poor	1	0.7%	
Total	137	100.0%	
Not Answered	4	-	
Reporting Category	Si	Single Items	
Achievement Score		71.5%	

About Your Child and You (continued)

Q59. In general, how would you rate your child's overall mental or emotional health?

	Г	AH 2018	
		N	%
Excellent		30	21.7%
● Very good		44	31.9%
Good		33	23.9%
● Fair		26	18.8%
Poor		5	3.6%
Total		138	100.0%
Not Answered		3	
Reporting Category		Single Items	
Achievement Score		53.6%	

Q60. Does your child currently need or use medicine prescribed by a doctor (other than vitamins)?

	Г	AH 2018	
		Ν	%
Yes		59	43.1%
No		78	56.9%
Total		137	100.0%
Not Answered		4	

Q61. Is this because of any medical, behavioral, or other health condition?

	AH	2018
	Ν	%
Yes	55	96.5%
No	2	3.5%
Total	57	100.0%
Not Answered	2	

Q62. Is this a condition that has lasted or is expected to last for at least 12 months?

	AH 2018	
	N	%
Yes	53	96.4%
No	2	3.6%
Total	55	100.0%
Not Answered	0	

About Your Child and You (continued)

Q63. Does your child need or use more medical care, more mental health services, or more educational services than is usual for most children of the same age?

	AH 2018	
	Ν	%
Yes	51	37.2%
No	86	62.8%
Total	137	100.0%
Not Answered	4	

Q64. Is this because of any medical, behavioral, or other health condition?

	AH	H 2018
	N	%
Yes	46	93.9%
No	3	6.1%
Total	49	100.0%
Not Answered	2	

Q65. Is this a condition that has lasted or is expected to last for at least 12 months?

	AH 2018	
	N	%
Yes	45	100.0%
No	0	0.0%
Total	45	100.0%
Not Answered	1	

Q66. Is your child limited or prevented in any way in his or her ability to do the things most children of the same age can do?

		AH 2018	
	N	%	
Yes		33 24.4%	
No	1	02 75.6%	
Total	1	35 100.0%	
Not Answered		6	

Q67. Is this because of any medical, behavioral, or other health condition?

	ſ	AH 2018	
		N	%
Yes		32	97.0%
No		1	3.0%
Total		33	100.0%
Not Answered		0	

About Your Child and You (continued)

Q68. Is this a condition that has lasted or is expected to last for at least 12 months?

	AH 2018	
	N	%
Yes	31	100.0%
No	0	0.0%
Total	31	100.0%
Not Answered	1	

Q69. Does your child need or get special therapy such as physical, occupational, or speech therapy?

	AH	H 2018
	N	%
Yes	33	24.3%
No	103	75.7%
Total	136	100.0%
Not Answered	5	

Q70. Is this because of any medical, behavioral, or other health condition?

	Г	AH 2018	
		N	%
Yes		25	75.8%
No		8	24.2%
Total		33	100.0%
Not Answered		0	

Q71. Is this a condition that has lasted or is expected to last for at least 12 months?

	Г	AH 2018	
		Ν	%
Yes		23	100.0%
No		0	0.0%
Total		23	100.0%
Not Answered		2	

Q72. Does your child have any kind of emotional, developmental, or behavioral problem for which he or she needs or gets treatment or counseling?

	AH 2	018
	N	%
Yes	49	35.8%
No	88	64.2%
Total	137	100.0%
Not Answered	4	

About Your Child and You (continued)

Q73. Has this problem lasted or is it expected to last for at least 12 months?

	AH 2018	
	N	%
Yes	45	93.8%
No	3	6.3%
Total	48	100.0%
Not Answered	1	

NQ74. What is your child's age?

	AH 20)18
	N	%
Less than 1 year old	0	0.0%
1 to 2 years old	4	2.9%
3 to 4 years old	17	12.3%
5 to 7 years old	24	17.4%
8 to 10 years old	23	16.7%
11 to 13 years old	22	15.9%
14 to 18 years old	48	34.8%
Total	138	100.0%
Not Answered	3	

Q75. Is your child male or female?

	AH 2018	
	Ν	%
Male	68	49.3%
Female	70	50.7%
Total	138	100.0%
Not Answered	3	

Q76. Is your child of Hispanic or Latino origin or descent?

	AH 2	018
	N	%
Yes, Hispanic or Latino	16	11.8%
No, Not Hispanic or Latino	120	88.2%
Total	136	100.0%
Not Answered	5	

About Your Child and You (continued)

Q77.1. What is your child's race? Response: White.

		AH 2018
	N	%
Yes	12	9 100.0%
Total	12	9 100.0%
Not Answered	1:	

Q77.2. What is your child's race? Response: Black or African-American.

	AH 2018	
	N	%
Yes	3	100.0%
Total	3	100.0%
Not Answered	138	

Q77.3. What is your child's race? Response: Asian.

	AH 2018	
	Ν	%
Yes	3	100.0%
Total	3	100.0%
Not Answered	138	

Q77.4. What is your child's race? Response: Native Hawaiian or other Pacific Islander.

	AH 2018	
	N	%
Yes	4	100.0%
Total	4	100.0%
Not Answered	137	

Q77.5. What is your child's race? Response: American Indian or Alaska Native.

	Г	AH 2018	
		N	%
Yes		10	100.0%
Total		10	100.0%
Not Answered		131	

About Your Child and You (continued)

Q77.6. What is your child's race? Response: Other.

		AH 2018	
	1	1	%
Yes		11	100.0%
Total		11	100.0%
Not Answered		130	

Q78. What is your age?

	AH 2018	
	Ν	%
Under 18	7	5.1%
18 to 24	7	5.1%
25 to 34	31	22.6%
35 to 44	38	27.7%
45 to 54	24	17.5%
55 to 64	18	13.1%
65 to 74	10	7.3%
75 or older	2	1.5%
Total	137	100.0%
Not Answered	4	

Q79. Are you male or female?

	AH 2018	
	N	%
Male	22	16.1%
Female	115	83.9%
Total	137	100.0%
Not Answered	4	

Q80. What is the highest grade or level of school that you have completed?

	AH 2018	
	Ν	%
8th grade or less	0	0.0%
Some high school but did not graduate	10	7.3%
High school graduate or GED	58	42.3%
Some college or 2-year degree	60	43.8%
4-year college graduate	5	3.6%
More than 4-year college degree	4	2.9%
Total	137	100.0%
Not Answered	4	

About Your Child and You (continued)

Q81. How are you related to the child?

	AH 2018	
	N	%
Mother or father	104	78.8%
Grandparent	13	9.8%
Aunt or uncle	3	2.3%
Older brother or sister	1	0.8%
Other relative	1	0.8%
Legal guardian	5	3.8%
Someone else	5	3.8%
Total	132	100.0%
Not Answered	9	

Q82. Did someone help you complete this survey? [NOTE: Asked in mail survey only.]

	Г	AH 2018	
		N	%
Yes		2	2.1%
No		95	97.9%
Total		97	100.0%
Not Answered		44	

Q83.1. How did that person help you? Response: Read the questions to me.

	A	AH 2018	
	N	%	
Yes Total	1	100.0%	
Total	1	100.0%	
Not Answered	1		

Q83.2. How did that person help you? Response: Wrote down the answers I gave.

	AH 2018	
	N	%
Yes	0	0.0%
Total	0	100.0%
Not Answered	2	

Q83.3. How did that person help you? Response: Answered the questions for me.

		AH 2018	
	N	%	
Yes		0.0%	
Total		0 100.0%	
Not Answered		2	

About Your Child and You (continued)

Q83.4. How did that person help you? Response: Translated the questions into my language.

		AH 2018	
	N	%	
Yes		0 0.0%	
Total		0 100.0%	
Not Answered		2	

Q83.5. How did that person help you? Response: Helped in some other way.

	AH 2018	
	N	%
Yes	1	100.0%
Total	1	100.0%
Not Answered	1	

Q31a. In the last 6 months, how often did you have a hard time speaking with or understanding your child's personal doctor because you spoke different languages?

	AH 2018	
	N	%
• Never	96	95.0%
Sometimes	4	4.0%
Usually	1	1.0%
Always	0	0.0%
Total	101	100.0%
Not Answered	0	
Reporting Category	Supplemer	ntal Items
Achievement Score	99.0%	

Access to Dental Care

Q57a. A regular dentist is one your child would go to for check-ups and cleanings or when he or she has a cavity or tooth pain. Does your child have a regular dentist?

		AH 2018	
	N	%	
Yes	11	7 84.8%	
No	2	1 15.2%	
Total	13	8 100.0%	
Not Answered		3	

Q57b. In the last 6 months, did your child go to a dentist's office or clinic for care?

	AH	2018
	N	%
Yes	86	62.8%
No	51	37.2%
Total	137	100.0%
Not Answered	4	

Access to Dental Care (continued)

Q57c. In the last 6 months, how often did the dentists or dental staff explain what they were doing while treating your child?

	AH 2018	
	N	%
Never	2	2.4%
● Sometimes	6	7.1%
● Usually	13	15.5%
Always	63	75.0%
Total	84	100.0%
Not Answered	2	
Reporting Category	Supplemental Items	
Achievement Score	90.5%	

Q57d. In the last 6 months, if your child needed to see a dentist right away because of a dental emergency, how often did he or she get to see a dentist as soon as you wanted?

	AH 20)18	
	Ν	%	
Never	17	37.0%	
Sometimes	5	10.9%	
● Usually	9	19.6%	
● Always	15	32.6%	
Did not have a dental emergency	89		
Total	46	100.0%	
Not Answered	6		
Reporting Category	Supplemental Items		
Achievement Score	52.2%		

Access to Dental Care (continued)

Q57e. Using any number from 0 to 10, where 0 is extremely difficult and 10 is extremely easy, what number would you use to rate how easy it was for you to find a dentist for your child?

	Г	AH 2018		
		N	%	
Extremely difficult		3	2.2%	
●1		4	3.0%	
2		4	3.0%	
3		0	0.0%	
4		2	1.5%	
5		16	11.9%	
6		7	5.2%	
7		15	11.2%	
8		11	8.2%	
9		14	10.4%	
Extremely easy		58	43.3%	
Total		134	100.0%	
Not Answered		7		
Reporting Category		Supplemen	ital Items	
Achievement Score		61.9	%	

Kindergarten Readiness

Q83a. Is your child between the ages of 3 and 5 years old?

	AH 2018		
	Ν	%	
Yes	25	18.8%	
No	108	81.2%	
Total	133	100.0%	
Not Answered	8		

Q83b. When he or she is paying attention, how often can this child follow instructions to complete a simple task?

	AH 2018		
	N	%	
All of the time	10	40.0%	
Most of the time	8	32.0%	
Some of the time	6	24.0%	
None of the time	1	4.0%	
Total	25	100.0%	
Not Answered	0		

Kindergarten Readiness (continued)

Q83c. How often does this child play well with others?

	AH 2018		
	N	%	
All of the time	8	32.0%	
Most of the time	10	40.0%	
Some of the time	6	24.0%	
None of the time	1	4.0%	
Total	25	100.0%	
Not Answered	0		

Q83d. How often can this child calm down when excited or all wound up?

	AH 20)18
	N	%
All of the time	4	16.0%
Most of the time	9	36.0%
Some of the time	11	44.0%
None of the time	1	4.0%
Total	25	100.0%
Not Answered	0	

Q83e. How often does this child lose control of his or her temper when things do not go his or her way?

	AH 20	018
	N	%
All of the time	2	8.0%
Most of the time	4	16.0%
Some of the time	14	56.0%
None of the time	5	20.0%
Total	25	100.0%
Not Answered	0	

Q83f. In the past 6 months, were you ever asked to keep your child home from any child care or preschool because of their behavior (things like hitting, kicking, biting, tantrums or disobeying)?

	AH 2018		
	N	%	
This child did not attend childcare or preschool	6		
No	16	88.9%	
Yes - picked my child up early on one or more days	1	5.6%	
Yes - kept my child home for one full day or more	0	0.0%	
Yes - permanently was told my child could no longer attend	1	5.6%	
Total	18	100.0%	
Not Answered	1		

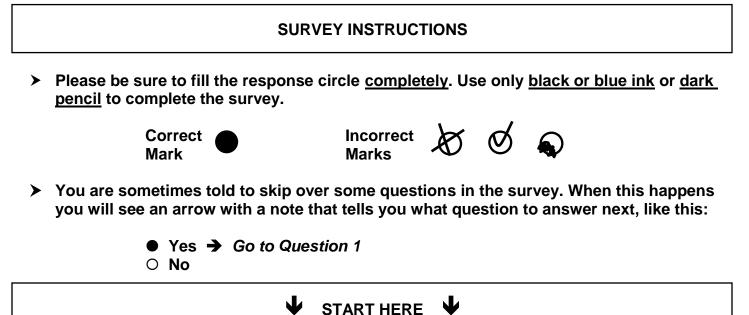




Your privacy is protected. All information that would let someone identify you or your family will be kept private. The research staff will not share your personal information with anyone without your OK.

You may choose to answer this survey or not. If you choose not to, this will not affect the benefits your child gets. You may notice a number on the cover of this survey. This number is ONLY used to let us know if you returned the survey so we don't have to send you reminders.

If you want to know more about this study, please call 1-888-506-5136 (or, for the hearing-impaired, call 1-888-631-2097).



Please answer the questions for the child listed on the envelope. Please do not answer for any other children.

1. Our records show that your child is now in the Oregon Health Plan. Is that right?

○ Yes → Go to Question 3
○ No

2. What is the name of your child's health plan? (Please print)

YOUR CHILD'S HEALTH CARE IN THE LAST 6 MONTHS

These questions ask about your child's health care. Do <u>not</u> include care your child got when he or she stayed overnight in a hospital. Do <u>not</u> include the times your child went for dental care visits.

- 3. In the last 6 months, did your child have an illness, injury, or condition that <u>needed care right away</u> in a clinic, emergency room, or doctor's office?
 - O Yes
 - No → Go to Question 5
- 4. In the last 6 months, when your child <u>needed care right away</u>, how often did your child get care as soon as he or she needed?
 - O Never
 - O Sometimes
 - O Usually
 - O Always
- 5. In the last 6 months, did you make any appointments for a <u>check-up or</u> <u>routine care</u> for your child at a doctor's office or clinic?
 - O Yes
 - No → Go to Question 7
- 6. In the last 6 months, when you made an appointment for a <u>check-up or</u> <u>routine care</u> for your child at a doctor's office or clinic, how often did you get an appointment as soon as your child needed?
 - O Never
 - O Sometimes
 - O Usually
 - O Always

- 7. In the last 6 months, <u>not</u> counting the times your child went to an emergency room, how many times did he or she go to a doctor's office or clinic to get health care?
 - None → Go to Question 16
 - O 1 time
 - 02
 - 03
 - 04
 - O 5 to 9
 - O 10 or more times
- 8. In the last 6 months, did you and your child's doctor or other health provider talk about specific things you could do to prevent illness in your child?
 - O Yes
 - O No
- 9. In the last 6 months, how often did you have your questions answered by your child's doctor or other health providers?
 - O Never
 - O Sometimes
 - O Usually
 - O Always
- 10. In the last 6 months, did you and your child's doctor or other health provider talk about starting or stopping a prescription medicine for your child?
 - O Yes
 - No → Go to Question 14
- 11. Did you and a doctor or other health provider talk about the reasons you might want your child to take a medicine?
 - O Yes
 - O No

- 12. Did you and a doctor or other health provider talk about the reasons you might <u>not</u> want your child to take a medicine?
 - O Yes
 - O No
- 13. When you talked about your child starting or stopping a prescription medicine, did a doctor or other health provider ask you what you thought was best for your child?
 - O Yes
 - O No
- 14. Using any number from 0 to 10, where 0 is the worst health care possible and 10 is the best health care possible, what number would you use to rate all your child's health care in the last 6 months?

0	0	0	0	0	0	0	0	0	0	0
0	1	2	3	4	5	6	7	8	9	10
Worst Health Best Health										
Са	re F	oss	ible			Car	e P	oss	ible	

- 15. In the last 6 months, how often was it easy to get the care, tests, or treatment your child needed?
 - O Never
 - O Sometimes
 - O Usually
 - O Always
- 16. Is your child now enrolled in any kind of school or daycare?
 - O Yes
 - No → Go to Question 19

- 17. In the last 6 months, did you need your child's doctor or other health provider to contact a school or daycare center about your child's health or health care?
 - O Yes
 - No → Go to Question 19
- 18. In the last 6 months, did you get the help you needed from your child's doctor or other health provider in contacting your child's school or daycare?
 - O Yes
 - O No

SPECIALIZED SERVICES

19. Special medical equipment or devices include a walker, wheelchair, nebulizer, feeding tubes, or oxygen equipment.

In the last 6 months, did you get or try to get any special medical equipment or devices for your child?

- O Yes
- No → Go to Question 22
- 20. In the last 6 months, how often was it easy to get special medical equipment or devices for your child?
 - O Never
 - O Sometimes
 - O Usually
 - O Always
- 21. Did anyone from your child's health plan, doctor's office, or clinic help you get special medical equipment or devices for your child?
 - O Yes
 - O No

- ♦
- 22. In the last 6 months, did you get or try to get special therapy such as physical, occupational, or speech therapy for your child?
 - Yes
 No → Go to Question 25
- 23. In the last 6 months, how often was it easy to get this therapy for your child?
 - O Never
 - O Sometimes
 - O Usually
 - O Always
- 24. Did anyone from your child's health plan, doctor's office, or clinic help you get this therapy for your child?
 - O Yes
 - O No
- 25. In the last 6 months, did you get or try to get treatment or counseling for your child for an emotional, developmental, or behavioral problem?
 - O Yes
 - No → Go to Question 28
- 26. In the last 6 months, how often was it easy to get this treatment or counseling for your child?
 - O Never
 - O Sometimes
 - O Usually
 - O Always
- 27. Did anyone from your child's health plan, doctor's office, or clinic help you get this treatment or counseling for your child?
 - O Yes
 - O No

- 28. In the last 6 months, did your child get care from more than one kind of health care provider or use more than one kind of health care service?
 - O Yes
 - No → Go to Question 30
- 29. In the last 6 months, did anyone from your child's health plan, doctor's office, or clinic help coordinate your child's care among these different providers or services?
 - O Yes
 - O No

YOUR CHILD'S PERSONAL DOCTOR

- 30. A personal doctor is the one your child would see if he or she needs a checkup, has a health problem or gets sick or hurt. Does your child have a personal doctor?
 - O Yes
 - No → Go to Question 45
- 31. In the last 6 months, how many times did your child visit his or her personal doctor for care?
 - None → Go to Question 41
 - O 1 time
 - 02
 - Ο3
 - 04
 - O 5 to 9
 - O 10 or more times
- 31a. In the last 6 months, how often did you have a hard time speaking with or understanding your child's personal doctor because you spoke different languages?
 - O Never
 - O Sometimes
 - O UsuallyO Always

- ٠
- 32. In the last 6 months, how often did your child's personal doctor explain things about your child's health in a way that was easy to understand?
 - O Never
 - O Sometimes
 - O Usually
 - O Always
- 33. In the last 6 months, how often did your child's personal doctor listen carefully to you?
 - O Never
 - O Sometimes
 - O Usually
 - O Always
- 34. In the last 6 months, how often did your child's personal doctor show respect for what you had to say?
 - O Never
 - O Sometimes
 - O Usually
 - O Always
- 35. Is your child able to talk with doctors about his or her health care?
 - O Yes
 - No → Go to Question 37
- 36. In the last 6 months, how often did your child's personal doctor explain things in a way that was easy for <u>your</u> <u>child</u> to understand?
 - O Never
 - O Sometimes
 - O Usually
 - O Always

- 37. In the last 6 months, how often did your child's personal doctor spend enough time with your child?
 - O Never
 - O Sometimes
 - O Usually
 - O Always
- 38. In the last 6 months, did your child's personal doctor talk with you about how your child is feeling, growing, or behaving?
 - O Yes
 - O No
- 39. In the last 6 months, did your child get care from a doctor or other health provider besides his or her personal doctor?
 - O Yes
 - No → Go to Question 41
- 40. In the last 6 months, how often did your child's personal doctor seem informed and up-to-date about the care your child got from these doctors or other health providers?
 - O Never
 - O Sometimes
 - O Usually
 - O Always
- 41. Using any number from 0 to 10, where 0 is the worst personal doctor possible and 10 is the best personal doctor possible, what number would you use to rate your child's personal doctor?

0	0	0	0	0	0	0	0	0	0	0
0	1	2	3	4	5	6	7	8	9	10
Worst Personal						Bes	st Pe	erso	nal	
Doctor Possible						D	octo	or P	oss	ible

- •
- 42. Does your child have any medical, behavioral, or other health conditions that have lasted for more than <u>3</u> months?
 - O Yes

○ No → Go to Question 45

- 43. Does your child's personal doctor understand how these medical, behavioral, or other health conditions affect your child's day-to-day life?
 - O Yes
 - O No
- 44. Does your child's personal doctor understand how your child's medical, behavioral, or other health conditions affect your <u>family's</u> day-to-day life?
 - O Yes
 - O No

GETTING HEALTH CARE FROM SPECIALISTS

When you answer the next questions, do <u>not</u> include dental visits or care your child got when he or she stayed overnight in a hospital.

45. Specialists are doctors like surgeons, heart doctors, allergy doctors, skin doctors, and other doctors who specialize in one area of health care.

> In the last 6 months, did you make any appointments for your child to see a specialist?

- O Yes
- No → Go to Question 49

- 46. In the last 6 months, how often did you get an appointment for your child to see a specialist as soon as you needed?
 - O Never
 - O Sometimes
 - O Usually
 - O Always
- 47. How many specialists has your child seen in the last 6 months?
 - None → Go to Question 49
 - O 1 specialist
 - 02
 - 03
 - 04
 - O 5 or more specialists
- 48. We want to know your rating of the specialist your child saw most often in the last 6 months. Using any number from 0 to 10, where 0 is the worst specialist possible and 10 is the best specialist possible, what number would you use to rate that specialist?

0	0	0	Ο	Ο	0	0	0	0	Ο	0
0	1	2	3	4	5	6	7	8	9	10
Worst Specialist							Best	t Sp	ecia	alist
Po	ssib	le						P	ossi	ible

YOUR CHILD'S HEALTH PLAN

The next questions ask about your experience with your child's health plan.

- 49. In the last 6 months, did you get information or help from customer service at your child's health plan?
 - O Yes
 - No → Go to Question 52

- 50. In the last 6 months, how often did customer service at your child's health plan give you the information or help you needed?
 - O Never
 - O Sometimes
 - O Usually
 - O Always
- 51. In the last 6 months, how often did customer service staff at your child's health plan treat you with courtesy and respect?
 - O Never
 - O Sometimes
 - O Usually
 - O Always
- 52. In the last 6 months, did your child's health plan give you any forms to fill out?
 - O Yes
 - No → Go to Question 54
- 53. In the last 6 months, how often were the forms from your child's health plan easy to fill out?
 - O Never
 - O Sometimes
 - O Usually
 - O Always
- 54. Using any number from 0 to 10, where 0 is the worst health plan possible and 10 is the best health plan possible, what number would you use to rate your child's health plan?

0	0	0	0	0	0	0	0	0	0	0
0	1	2	3	4	5	6	7	8	9	10
Worst Health Best Healt										alth
Pla	an P	oss	ible				Pla	n P	oss	ible

PRESCRIPTION MEDICINES

- 55. In the last 6 months, did you get or refill any prescription medicines for your child?
 - O Yes
 - No → Go to Question 57a
- 56. In the last 6 months, how often was it easy to get prescription medicines for your child through his or her health plan?
 - O Never
 - O Sometimes
 - O Usually
 - O Always
- 57. Did anyone from your child's health plan, doctor's office, or clinic help you get your child's prescription medicines?
 - O Yes
 - O No

ACCESS TO DENTAL CARE

- 57a. A regular dentist is one your child would go to for check-ups and cleanings or when he or she has a cavity or tooth pain. Does your child have a regular dentist?
 - O Yes
 - O No
- 57b. In the last 6 months, did your child go to a dentist's office or clinic for care?
 - O Yes
 - No → Go to Question 57d

- \blacklozenge
- 57c. In the last 6 months, how often did the dentists or dental staff explain what they were doing while treating your child?
 - O Never
 - O Sometimes
 - O Usually
 - O Always
- 57d. In the last 6 months, if your child needed to see a dentist right away because of a <u>dental emergency</u>, how often did he or she get to see a dentist as soon as you wanted?
 - O Never
 - O Sometimes
 - O Usually
 - O Always
 - O My child did not have a dental emergency in the last 6 months
- 57e. Using any number from 0 to 10, where 0 is extremely difficult and 10 is extremely easy, what number would you use to rate how easy it was for you to find a dentist for your child?

0	0	0	0	0	0	0	0	0	0	0
0	1	2	3	4	5	6	7	8	9	10
Extremely								Extremely		
Difficult								Easy		

ABOUT YOUR CHILD AND YOU

- 58. In general, how would you rate your child's overall health?
 - O Excellent
 - O Very good
 - O Good
 - O Fair
 - O Poor

- 59. In general, how would you rate your child's overall <u>mental or emotional</u> health?
 - O Excellent
 - O Very good
 - O Good
 - O Fair
 - O Poor
- 60. Does your child currently need or use medicine prescribed by a doctor (other than vitamins)?
 - O Yes
 - No → Go to Question 63
- 61. Is this because of any medical, behavioral, or other health condition?
 - O Yes
 - No → Go to Question 63
- 62. Is this a condition that has lasted or is expected to last for at least 12 months?
 - O Yes
 - O No
- 63. Does your child need or use more medical care, more mental health services, or more educational services than is usual for most children of the same age?
 - O Yes
 - No → Go to Question 66
- 64. Is this because of any medical, behavioral, or other health condition?
 - O Yes
 O No → Go to Question 66
- 65. Is this a condition that has lasted or is expected to last for at least 12 months?
 - O Yes O No

- 66. Is your child limited or prevented in any way in his or her ability to do the things most children of the same age can do?
 - O Yes
 - No → Go to Question 69
- 67. Is this because of any medical, behavioral, or other health condition?
 - O Yes
 - No → Go to Question 69
- 68. Is this a condition that has lasted or is expected to last for at least 12 months?
 - O Yes
 - O No
- 69. Does your child need or get special therapy such as physical, occupational, or speech therapy?
 - O Yes
 O No → Go to Question 72
- 70. Is this because of any medical,
 - behavioral, or other health condition?
 - O Yes
 - No → Go to Question 72
- 71. Is this a condition that has lasted or is expected to last for at least 12 months?
 - O Yes
 - O No
- 72. Does your child have any kind of emotional, developmental, or behavioral problem for which he or she needs or gets treatment or counseling?
 - O Yes
 - No → Go to Question 74

- 73. Has this problem lasted or is it expected to last for at least 12 months?
 - O Yes
 - O No
- 74. What is your child's age?
 - O Less than 1 year old



- 75. Is your child male or female?
 - O Male
 - O Female
- 76. Is your child of Hispanic or Latino origin or descent?
 - O Yes, Hispanic or Latino
 - O No, Not Hispanic or Latino
- 77. What is your child's race? Mark one or more.
 - O White
 - O Black or African-American
 - O Asian
 - O Native Hawaiian or other Pacific Islander
 - O American Indian or Alaska Native
 - O Other (Please print)
- 78. What is your age?
 - O Under 18
 - O 18 to 24
 - O 25 to 34
 - O 35 to 44
 - O 45 to 54
 - O 55 to 64
 - O 65 to 74
 - O 75 or older

79. Are you male or female?

- O Male
- O Female

80. What is the highest grade or level of school that you have completed?

- O 8th grade or less
- O Some high school, but did not graduate
- O High school graduate or GED
- $\ensuremath{\bigcirc}$ Some college or 2-year degree
- O 4-year college graduate
- O More than 4-year college degree

81. How are you related to the child?

- O Mother or father
- O Grandparent
- O Aunt or uncle
- O Older brother or sister
- O Other relative
- O Legal guardian
- O Someone else

82. Did someone help you complete this survey?

- Yes → Go to Question 83
- No → Go to Question 83a

83. How did that person help you? Mark one or more.

- O Read the questions to me
- O Wrote down the answers I gave
- O Answered the questions for me
- O Translated the questions into my language
- O Helped in some other way (Please print)

KINDERGARTEN READINESS

- 83a. Is your child between the ages of 3 and 5 years old?
 - Yes → Go to Question 83b
 - No → Thank you. Please return the completed survey in the postage-paid envelope.
- 83b. When he or she is paying attention, how often can this child follow instructions to complete a simple task?
 - O All of the time
 - O Most of the time
 - O Some of the time
 - O None of the time

83c. How often does this child play well with others?

- O All of the time
- O Most of the time
- O Some of the time
- O None of the time

83d. How often can this child calm down when excited or all wound up?

- O All of the time
- O Most of the time
- O Some of the time
- O None of the time
- 83e. How often does this child lose control of his or her temper when things do not go his or her way?
 - O All of the time
 - O Most of the time
 - O Some of the time
 - O None of the time

- 83f. In the past 6 months, were you ever asked to keep your child home from any child care or preschool because of their behavior (things like hitting, kicking, biting, tantrums or disobeying)?
 - O This child did not attend childcare or preschool
 - O No
 - O Yes, I was told to pick up my child early on 1 or more days
 - O Yes, I had to keep my child home for 1 full day or more
 - O Yes permanently, I was told my child could no longer attend this childcare center or preschool

THANK YOU

Thanks again for taking the time to complete this survey! Your answers are greatly appreciated.

When you are done, please use the enclosed prepaid envelope to mail the survey to:

DataStat, 3975 Research Park Drive, Ann Arbor, MI 48108

